RE-Juvinating and RE-Inspiring RE Conference 2021

Digital RE

Stephanie Rann











RE-Juvinating and RE-Inspiring RE Conference 2021

This will be the second slide which will have 3 SACRE Logos on it









Go to: menti.com

Enter code:

Click on the picture that you feel best represents how you feel about teaching online







What words would you associate with digital learning?

Go to: menti.com

Enter code:

Session outline



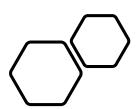
1. DIGITAL RE: WHAT ARE THE OPPORTUNITIES



2. DIGITAL RESOURCES AND TOOLS



3. SHARING WHAT WORKS AND WHAT DOESN'T WORK!



What is digital learning?

For the purposes of today's session we are defining digital learning as learning that's facilitated, enabled or mediated using electronic technology.

This is a pretty broad definition and covers all sorts of learning that we might already do.

In today's session I am going to use a range of different online tools and ideas. Some of them you may have used before and some hopefully will be new. In teaching digitally, usually it is best to stick to one or two key ideas until students feel confident using them, but as an advanced group you are going to try a selection!



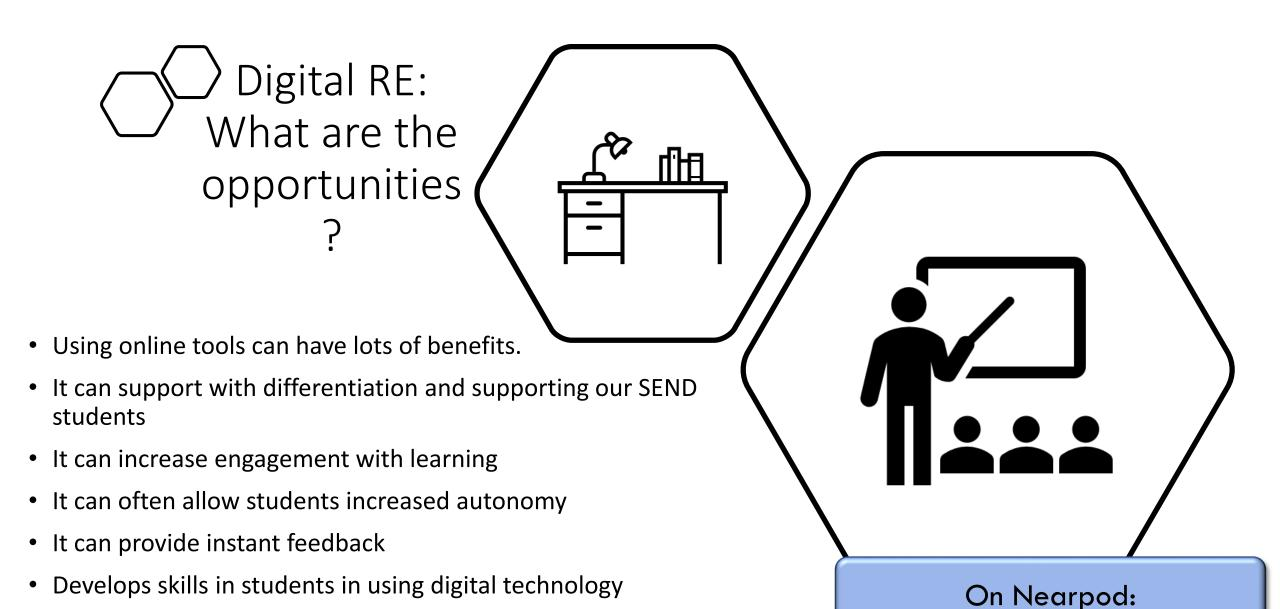


Digital RE: What are the opportunities?

- During lockdown many of us have had to provide some form of digital learning
- Many of us might have tried out new technologies and strategies
- Now we are back in school it is a good chance to think about what we would keep and what can enhance our in-person learning and homework.

Go to: Join.nearpod.com

Code:




Quick Poll: do you include digital learning as part of your regular practice? In class or as homework.

Quick task C

Go to: Join.nearpod.com Code:

In one colour circle/tick the different educational tools that you have heard of

In another colour circle/tick the different educational tools that you have previously used



Seesaw




Google Classroom
























Quick task

On Nearpod

For one online tool you have used what did you like or dislike about it?

Breakout rooms



In your groups discuss these questions:



What digital learning tools have you used?



What did you use them for?




Did they support the learning of students in the way you hoped?



Were there any drawbacks?





Add your ideas here:

https://jamboard.google.com/d /1BjQMRevwd J9J 2KwzmxDSz znVraDQujIfquAqYCB04/edit?us p=sharing



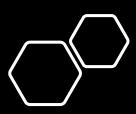
Setting digital homework

Top suggestions:

Microsoft/Google forms

Teacher made





Microsoft Forms (Google forms is very similar)

What is it?

• A way of getting responses from students e.g. a quiz or questions and answers

Pros	Cons
Easy to give feedback	Students cannot go back and edit once submitted
Easy to create and assign to students	You have to create each form from scratch (cannot upload existing worksheet) but you can duplicate a form once you have made it
Very user friendly for students & works equally well on a phone/tablet or computer	
You can use immersive reader	16



Teacher made

What is it?

- A way of turning documents into an online worksheet
- You upload a document as a background and students are able to fill it in directly on their device

Pros	Cons
You can monitor student work in real time	Takes a bit of time to get used to how it works
Students can start a task and come back to it later	Can take a little bit of time to set up
No need to create new worksheets	No additional support such as immersive reader
Very user friendly for students & works equally well on a phone/tablet or computer	

Breakout rooms



How do you use technology to enhance your homework setting? (if you do not set homework, think about work set at home during lockdowns)



Has it changed over the past year?



Is there anything you would like to try?



Share your answers and complete the quick survey here: (FORM)

Feedback



Setting digital tasks in the classroom

Top tool suggestions:

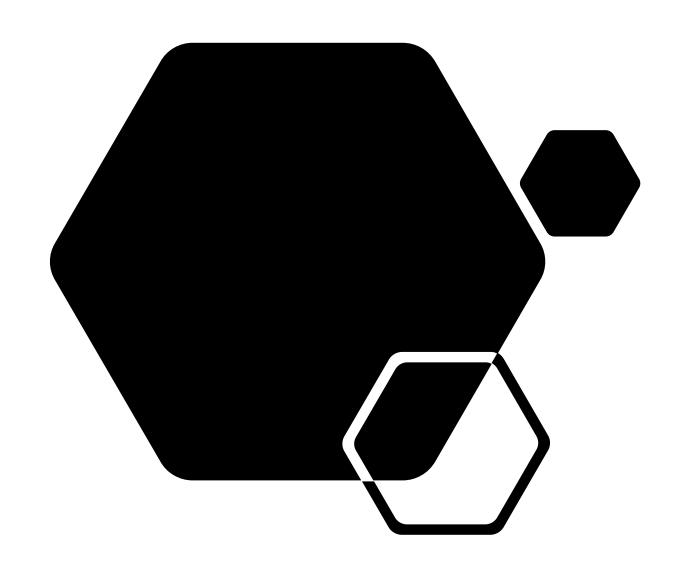
Nearpod/Desmos

Mentimeter/Poll everywhere



Nearpod & Desmos

A quick demonstration





Mentimeter/ Poll everywhere

What is it?

 A way of running live polls/feedback including word walls, open ended questions, votes etc.

Pros	Cons
An easy way to check understanding/get feedback	Needs everyone to have access to a device in school!
Allows students who find it difficult to share ideas an opportunity to write them down	Menti: only 2 slides on the free version
Allows students to give answers anonymously	Pollev: Not the most user friendly to create
Students do not need an account or to register	Anonymous feedback could be a problem

Quizzes/ Fun stuff!

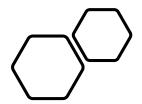
- Flippity

- Kahoot

Socrative

Blooket


Quizlet live



Blooketi

Go to: blooket.com/play

Code:



Other digital resources



360 photos – examples:

People praying around the world: https://www.360cities.net/curated_sets/174

Synagogues: https://synagogues-360.anumuseum.org.il/tours/

Mosques: http://www.3dmekanlar.com/en/blue-mosque.html

Chrurches: http://www.360degree.org/?cat=27

Sites in Jerusalem:

http://jerusalem360.com/panoramas/holy_sites

Breakout rooms



What do you think works best in terms of digital learning?



What other resources might you recommend?



What do you think the future holds for digital RE?



Be ready to share your ideas

Feedback



Final questions/comments to share

